

Be Original.

Digital Full Colour Multifunctional System

A heavy-duty solution for colour printing on demand



High Productivity

The BP-90C80 delivers a fast output of 80 ppm*1—even for paper as thick as 220 g/m². And if toner runs out during a print job, the MFP continues printing your documents while you change the toner cartridge.

On-screen System Information

The 15.4-inch full-flat touchscreen control panel shows the state of your MFP, displaying current operation and notifications for things like paper, toner, and maintenance.

Versatile Paper Handling

Handling a wide range of paper types and sizes, this MFP expands your possibilities for printing. Along with standard sizes up to SRA3/A3W, it can take extra-long and custom sizes. What's more, it handles paper thicknesses up to 360 g/m^2 as well as envelopes and other types of paper.

All the Needed Finishing Options

Finishing options are available for all your common needs—there's an inserter, a folding unit, a saddle stitch finisher, and a trimming module. These let you easily create professional-looking direct mail, handouts, booklets, brochures, and more.

Solid Security

The BP-90C80 has multiple levels of security to keep the device—and your precious data—secure.

Unified Cloud Connection*2

You only need to sign in once to connect to multiple cloud services, such as Microsoft Teams, from the MFP. Applications can also be easily downloaded from the cloud. Updates are clearly displayed, so you're always using the latest version of services.

Superb Print Quality

The BP-90C80 supports 2,400 dpi writing resolution, so that fine lines and small text come out crisp and clear. For efficient front-to-back registration, the MFP automates adjustments of the vertical/horizontal ratio and position settings.

Full-bleed Printing

Edge-to-edge printing is available for both Windows and Mac printer drivers, with the MFP supporting A3 and A4 paper as well as paper up to 668 mm long. This helps you create eye-catching posters. And with the optional trimming module and saddle stitch finisher, you can also make full-bleed A4- and A5-size booklets.

Fiery® Server (option)

You can pair the MFP with a Fiery server—external or embedded—to manage a busy on-demand printing environment. For example, you could use the Sharp printer driver for standard text documents and the Fiery printer driver for graphic-rich documents. You need to register your paper settings only once—the settings on the Fiery server are automatically reflected on the Sharp MFP, and vice versa.

Eco-friendly Design

Despite its many functions, this MFP achieves superb energy efficiency. For example, the use of low-temperature-fusing toner results in vastly reduced energy consumption for the MFP.

High-performance DSPF

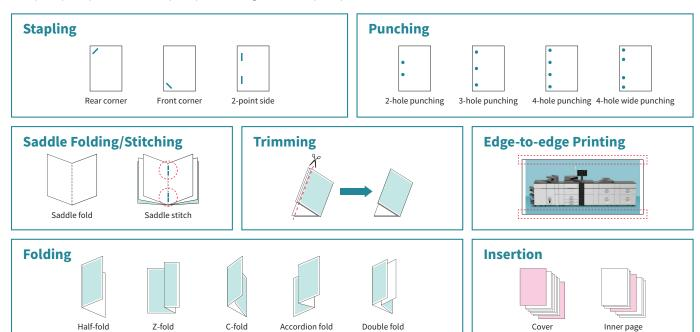
The DSPF (duplex single pass feeder) scans both pages of two-sided documents in one pass—in batches of up to 300 sheets. With scanning speeds of up to 280 opm*³ (two-sided), the MFP is quick to finish even large jobs.

PROFESSIONAL-QUALITY PRINTING AND IN-LINE FINISHING OPTIONS

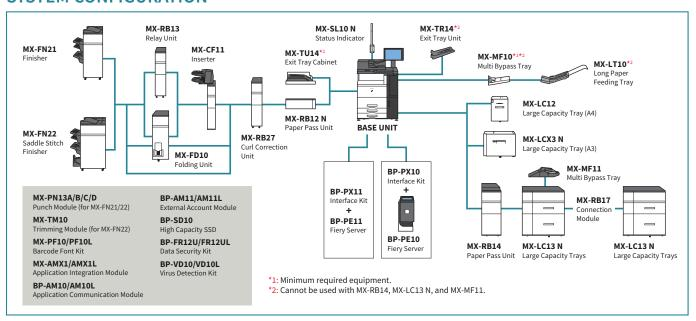
The MFP can be equipped to suit a variety of workplaces and applications. It supports full-bleed printing in all configurations. And you can choose finishing options to automate time-consuming finishing tasks.

		MX-FN21 Finisher	MX-FN21 Finisher	MX-FN22 Saddle Stitch Finisher	MX-FN22 Saddle Stitch Finisher
			+		+
			MX-FD10 Folding Unit		MX-FD10 Folding Unit
Features	Stapling	✓	✓	✓	✓
	Punching*1	✓	✓	✓	✓
	Saddle folding			✓	✓
	Saddle stitching			✓	✓
	Half-folding		✓		✓
	Z-folding		✓		✓
	C-folding		✓		✓
	Accordion folding		✓		✓
	Double folding		✓		✓
	Trimming*2			✓	✓
	Insertion*2	✓	✓	✓	✓
	Edge-to-edge printing (one sheet)	✓	✓	✓	✓
	Edge-to-edge printing (booklet)			✓	✓

^{*1:} Requires optional punch module. *2: Requires optional trimming module. *2: Requires optional inserter.



SYSTEM CONFIGURATION



SPECIFICATIONS FOR OPTIONAL EQUIPMENT

MX-FN21 Finisher

SRA3/A3W to A5*1
Custom sizes up to 330 x 488 mm
A3 to B5*2
set 55 to 360 g/m ²
60 to 300 g/m ²
n offset) 1,500 sheets (A4*2, B5*2, A5*1)
750 sheets (SRA3, A3W, A3, B4, A4*1, B5*1)
aple) 100 sets or 1,500 sheets (A4*2, B5*2)
50 sets or 750 sheets (A3, B4, A4*1)
n offset) 2,500 sheets (A4*2, B5*2), 1,500 sheets (A5*1)
750 sheets (SRA3, A3W, A3, B4, A4*1, B5*1)
fset) 1,500 sheets (A4*2, B5*2), 750 sheets (A3, B4, A4*1)
aple) 100 sets (A4*2, B5*2), 50 sets (A3, B4, A4*1)
n offset) 250 sheets (A4*2, B5*2, A5*1)
125 sheets (A3, B4, A4*1, B5*1), 30 sheets (SRA3, A3W)
100 sheets (A4*2, B5*2), 50 sheets (A3, B4, A4*1)
3 locations (front, rear, or 2-point stapling)
200 W, 350 W with MX-FD10
AC 230 V, 10 A
d 654 x 765 x 1,040 mm (W x D x H)
nded 782 x 765 x 1,040 mm (W x D x H)
61 kg

MX-FN22 Saddle Stitch Finisher

	ate Stiten i illisher	
Paper size	Non offset	SRA3/A3W to A5*1
		Custom sizes up to 330 x 488 mm
	Offset/staple	A3 to B5*2
Paper weight	Non offset/offset	55 to 360 g/m ²
	Staple/saddle stitch/folding	60 to 300 g/m ²
Paper capacity	Upper tray (Non offset)	1,500 sheets (A4*2, B5*2, A5*1)
		750 sheets (SRA3, A3W, A3, B4, A4*1, B5*1)
	(Staple)	100 sets or 1,500 sheets (A4*2, B5*2)
		50 sets or 750 sheets (A3, B4, A4*1)
	Lower tray (Non offset)	2,500 sheets (A4*2, B5*2), 1,500 sheets (A5*1)
		750 sheets (SRA3, A3W, A3, B4, A4*1, B5*1)
	(Offset)	1,500 sheets (A4*2, B5*2)
		750 sheets (A3, B4, A4*1)
	(Staple)	100 sets (A4*2, B5*2), 50 sets (A3, B4, A4*1)
	Middle tray (Non offset)	250 sheets (A4*2, B5*2, A5*1)
		125 sheets (A3, B4, A4*1, B5*1), 30 sheets (SRA3, A3W
	Saddle stitch tray	1 to 5 sheets: 25 sets, 6 to 10 sheets: 15 sets,
		11 to 15 sheets: 10 sets, 16 to 20 sheets: 5 sets
Stapling capaci	ty ^{*3}	100 sheets (A4*2, B5*2), 50 sheets (A3, B4, A4*1)
Staple position		3 locations (front, rear, 2-point stapling)
Power consum	ption (max.)	200 W, 350 W with MX-FD10
Power requiren	nents	AC 230 V, 10 A
Dimensions	With tray stored	767 x 765 x 1,040 mm (W x D x H)
	With tray extended	896 x 765 x 1,040 mm (W x D x H)
Weight (approx	.)	108 kg

Punch Modules

Model name	For the MX-FN21/22	MX-PN13A	MX-PN13B	MX-PN13C	MX-PN13D
Number of holes		2	3	4/2	4 (wide)
Paper weight		55 to 256 g/m ²			
Power requirements		Supplied by MX-FN21/FN22 Finisher			

MX-TM10 Trimming Module (for MX-FN22)

Paper size	SRA3/A3W to A4*1
	Custom sizes up to 330 x 488 mm
Paper weight	60 to 300 g/m ²
Acceptable number of sheets*4	2 to 20 sheets (60 to 81.4 g/m²)
	2 to 10 sheets (81.4 to 105 g/m²)
	2 to 3 sheets (105 to 220 g/m²)
Trim width	2 to 20 mm in 0.1 mm increments
Power requirements	Supplied by MX-FN22 Finisher
Weight (approx.)	32 kg

MX-FD10 Folding Unit

	Folding mode			Z-fold, C-fold, Accordion-fold, Double-fold, Half-fold
	Paper size Z-fold"5			A3 to A4*1
		Half-*5	/C-/Accordion-/Double-fold	A4*1
	Paper capac	city	Z-fold*5	30 sheets (A3, B4), 10 sheets (A4)
			Half-fold'5	10 sheets (A4*1)
			C-/Accordion-fold	40 sheets (A4*1)
			Double-fold	25 sheets (A4*1)
	Paper weigh	nt		55 to 105 g/m ²
	Power requirements			Supplied by MX-FN21/FN22 Finisher
	Dimensions			336 x 793 x 1,050 mm (W x D x H)
Weight (approx.)			66 kg	

MX-RB27 Curl Correction Unit

Paper size	SRA3/A3W to A5*1
	Custom sizes up to 330 x 488 mm
Paper weight	55 to 360 g/m ²
Power requirements	Supplied by main unit
Dimensions	214 x 762 x 986 mm (W x D x H)
Weight (approx.)	19 kg

MX-CF11 Inserter

Paper size		SRA3/A3W to A5*1
		Custom sizes up to 330 x 488 mm
Paper weight		60 to 220 g/m ²
Paper capacity	Upper/lower tray	200 sheets/each
Power requireme	nts	Supplied by main unit
Dimensions	With tray stored	540 x 760 x 1,276 mm (W x D x H)
	With tray extended	690 x 760 x 1,276 mm (W x D x H)
Weight (approx.)		45 kg

MX-LC12 Large Capacity Tray (A4)

Paper size	A4*2, B5*2
Paper weight	60 to 220 g/m ²
Paper capacity	3,500 sheets
Power requirements	Supplied by main unit
Dimensions	376 x 576 x 524 mm (W x D x H)
Weight (approx.)	29 kg

MX-LCX3 N Large Capacity Tray (A3)

Paper size	SRA3/A3W to B5*2
Paper weight	60 to 220 g/m ²
Paper capacity	3,000 sheets
Power requirements	Supplied by main unit
Dimensions	670 x 570 x 525 mm (W x D x H)
Weight (approx.)	50 kg

MX-LC13 N Large Capacity Trays

SRA3/A3W to B5
Custom sizes up to 330 x 488 mm
55 to 360 g/m²
2,500 sheets/each
900 W
AC 230 V, 10 A
895 x 763 x 986 mm (W x D x H)
131 kg

MX-MF10 Multi Bypass Tray

Paper size	SRA3/A3W to A6*6
	Custom sizes up to 330 x 488 mm
Paper weight	55 to 360 g/m ²
Paper capacity	100 sheets
Dimensions With tray stored	180 x 416 x 316 mm (W x D x H)
With tray extended	465 x 416 x 117 mm (W x D x H)
With auxiliary guide extended	579 x 416 x 117 mm (W x D x H)
Weight (approx.)	3 kg

MX-MF11 Multi Bypass Tray (for MX-LC13 N)

Paper size		SRA3/A3W to A5*1	
		Custom sizes up to 330 x 488 mm	
Paper weight		55 to 220 g/m ²	
Paper capacity		500 sheets	
Power requirements		Supplied by MX-LC13 N Large Capacity Trays	
Dimensions	With tray stored	705 x 556 x 203 mm (W x D x H)	
	With tray extended	878 x 556 x 203 mm (W x D x H)	
Weight (approx.)		18 kg	

MX-LT10 Long Paper Feeding Tray

Paper size	Width	90 to 305 mm	
	Length	489 to 1,300 mm	
Paper capacity		1 sheet	
Dimensions	With tray stored	338 x 195 x 107 mm (W x D x H)	
	With tray extended	581 x 195 x 130 mm (W x D x H)	
Weight (approx.)		0.8 kg	

Note: All specifications relating to paper capacity refer to $80\ g/m^2$ paper.

- *1: Short-edge feeding.
- *2: Long-edge feeding.
- *3: Using 80 g/m² paper, can include back and front covers (total of 2 sheets) of heaviest paper that can be stapled.

 *4: Can include a single cover sheet of 300 g/m² or less.
- *5: Z-fold and half-fold pages are ejected from the finisher (MX-FN21/FN22).
- *6: Short-edge feeding for A5 and A6 paper.

SPECIFICATIONS

General

Paper size

Type Console **Engine speed** A4*1: Max. 80 ppm (80 g/m²) A3: Max. 45 ppm* A3W: Max. 43 ppm*2

SRA3: Max. 44 ppm*2 Control panel display 15.4-inch colour LCD touchscreen

Standard: 3,100 sheets*4 (1,200-sheet tray, 800-sheet tray, Paper capacity 500-sheet tray x 2, and optional 100-sheet multi bypass tray) (80 g/m²) Max.: 13,500 sheets (3,000 sheets & optional 2 x 2,500-sheet

Max. SRA3/A3W, min. A6*3

tray x 2 and 500-sheet multi-bypass tray)

Tray 1&2: 60 g/m² to 105 g/m² Paper weight Tray 3&4: 60 g/m² to 300 g/m²

Multi bypass tray (MX-MF10): 55 g/m² to 360 g/m² Multi bypass tray (MX-MF11): 55 g/m² to 220 g/m² Large capacity tray (MX-LC12, MX-LCX3 N):

60 g/m² to 220 g/m²

Large capacity trays (MX-LC13 N): $55~g/m^2$ to $360~g/m^2$

Warm-up time*5 80 sec.*

Memory Standard: 6 GB (copy/print shared) 256 GB SSD*6

Option: 512 GB*

Power requirements AC 220 V to 240 V, 8 A, 50/60 Hz (10 A plug x 2)

Power consumption Max. 3.84 kW (220 V to 240 V) Dimensions (W x D x H)*9 982 x 768 x 1,530 mm

Weight (approx.) 220 kg

Copier

Gradation

File formats

Original paper size Max. A3

First copy time* Full colour: 4.8 sec. B/W: 3.7 sec.

Continuous copy Max. 9,999 copies Resolution Scan (colour): 600 x 600 dpi

Scan (B/W): 600 x 600 dpi, 600 x 400 dpi

Print (colour & B/W): 1,200 x 1,200 dpi, 600 x 600 dpi,

9,600 (equivalent) x 600 dpi Equivalent to 256 levels

25% to 400% (25% to 200% using DSPF) in 1% increments Zoom range

Preset copy ratios Metric: 10 ratios (5R/5E), inch: 8 ratios (4R/4E)

Network Scanner

Scan method Push scan (via control panel)

Pull scan (TWAIN-compliant application) Scan speed*11 One-sided: Max. 140 originals/min. (colour & B/W) Two-sided: Max. 280 originals/min. Push scan: 100, 150, 200, 300, 400, 600 dpi Resolution Pull scan: 75, 100, 150, 200, 300, 400, 600 dpi

50 dpi to 9,600 dpi via user setting*12

TIFF, PDF, PDF/A-1a, PDF/A-1b, encrypted PDF, XPS, compact PDF***

Sometimes of the second properties of the second points of the secon (docx, xlsx, pptx), text (TXT [UTF-8]), rich text (RTF)

Email/FTP server/network folder (SMB)/USB drive/local drive Scan destinations

*1: Long-edge feeding. *2: When feeding paper from large capacity tray (MX-LC12, MX-LC3 N, MX-LC13 N) and multi bypass tray (MX-MF11). *3: Only short-edge feeding can be used with A6 paper. *4: Paper capacity on minimum required equipment. *5: In a standard measurement environment. May vary depending on operating conditions and environment. *6: When starting the MFP via the power button. 95 seconds when starting via the main power switch. 7: Storage capacity depends on procurement and sourcing status. *8: Replacing the standard-equipped SSD with the optional BP-SD10 increases storage capacity to 512 GB.

*9: Including adjusters and protuberances. *10: Long-edge feeding of A4 sheets from 2nd paper tray, using document glass, without Auto Colour Selection and Auto Colour mode, MFP in fully ready condition. May vary depending on operating conditions and environment. *11: Based on Sharp's A4 standard chart, using document feeder, long-edge feeding, and factory default settings with Auto Colour Selection off. Scan speed will vary depending on the type of document and the scan settings. *12: Resolution will vary depending on the size of the scanned area. *13: Colour/greyscale only. *14: Storage capacity will vary depending on the type of document and the scan settings. *15: Printer driver only. *16: CWS and other applications only.

Document Filing

Main and custom folders: 20,000 pages or 3,000 files Document filing capacity*1 Quick file folder: 10,000 pages or 1,000 files

Stored jobs Copy, print, scan

Storage folders Quick file folder, main folder, custom folder

(max. 1,000 folders)

Network Printer

2,400 x 2,400 dpi, 1,200 x 1,200 dpi, 600 x 600 dpi, Resolution

9,600 (equivalent) x 600 dpi

USB 2.0 (host, high-speed), USB 3.0 (host, super speed), Interface

10Base-T/100Base-TX/1000Base-T

Windows Server 2012, Windows Server 2012 R2, Supported OS

Windows Server 2016, Windows Server 2019, Windows Server 2022, Windows 10, Windows 11,

Mac OS 10.10 to 10.15, 11, 12, 13, 14, 15

Network protocols TCP/IP

Printing protocols LPR, Raw TCP (port 9100), POP3 (email printing), HTTP,

FTP for downloading print files, IPP, SMB, WSD PCL 6 emulation, Adobe PostScript 3

Available fonts 80 fonts for PCL, 139 fonts for Adobe PostScript 3

Fiery® Server (option)

PDI

	BP-PE10	BP-PE11
Type Interface kit	External server BP-PX10	Embedded server BP-PX11
System software	Fiery FS600 Pro	Fiery FS600
Operating system	Windows 10	Linux
CPU	Intel® Core™ i5-8500	Intel Pentium® G5400
Memory	8 GB DDR4, 1 TB HDD, 240/256 GB SSD	8 GB DDR4, 500 GB HDD

1,200 x 1,200 dpi, 600 x 600 dpi (PS, PCL) Resolution

Windows Server 2012*15, Windows Server 2012 R2*15, Supported OS

Windows Server 2016, Windows Server 2019, Windows Server 2022, Windows 10, Windows 11, Mac OS 10.14*16, 10.15, 11, 12, 13, 14, 15

TCP/IP, LDAP, iPrint thru LPR Network protocols

Interface Gigabit Ethernet

LPD, PAP, SMB, port 9100, IPP, FTP printing, print via email, **Printing protocols**

WSD

PDL Adobe PostScript 3

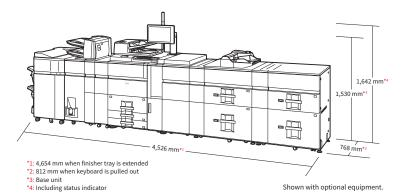
Available fonts 138 fonts for Adobe PostScript 3 Power requirements AC 100 V to 240 V, 50/60 Hz

Power consumption Max. 350 W Max. 80 W Dimensions (W x D x H) 235 x 464 x 528 mm 90 x 272 x 297 mm

Weight (approx.) 17 kg 6 kg

Design and specifications are subject to change without prior notice.

 Microsoft Teams, Windows, and Windows Server are trademarks of the Microsoft group of companies. Mac is a trademark of Apple Inc., registered in the US and other countries. Fiery is a registered trademark of Fiery, LLC. Adobe and PostScript are either registered trademarks or trademarks of Adobe in the US and/or other countries. Intel Core and Pentium are trademarks of $\\ \text{Intel Corporation or its subsidiaries.} \ \\ \text{All other brand names and product names may be trademarks}$ or registered trademarks of their respective owners.



Distributed by:

SHARP CORPORATION OF NEW ZEALAND

59 Hugo Johnston Drive, Penrose Auckland 1061



